

HOME

ABOUT US

ADVERTISE

CONTACT US

**NEWSLETTER SIGN-UP** 

## Raises, Executive Benefits & More: Senior Staff Compensation Rises At Taxpayer Expense

OCTOBER 6, 2022 29 COMMENTS





≈ ×	2021-2022	2022-2023		·
ADMINISTRATION	BUDGET	BUDGET	DIFFERENCE	% CHANGE
ASSISTANT BUILDING DIRECTOR * NEW POSITION		\$143,475.00	\$0.00	0.00%
ASSISTANT CITY ATTORNEY	\$124,868.00	\$138,118.00	\$13,250.00	10.61%
ASSISTANT CITY ATTORNEY	\$124,868.00	\$138,118.00	\$13,250.00	10.61%
ASSISTANT CITY CLERK	\$79,758.00	\$114,665.00	\$34,907.00	43.77%
ASSISTANT CITY MANAGER	\$194,134.00	\$181,129.00	-\$13,005.00	-6.70%
ASSISTANT CITY MANAGER	\$194,134.00	\$181,129.00	-\$13,005.00	-6.70%
ASST CHIEF OF POLICE FOR OPER.	\$150,595.00	\$168,065.00	\$17,470.00	11.60%
ASST, HISTORIC PRESERV, OFFCR	\$108,720.00	\$113,113.00	\$4,393.00	4.04%
ASST.CITY ATTY/INTERGOV AFF MGR	\$124,694.00	\$140,388.00	\$15,694.00	12.59%
CITY ATTORNEY	\$227,825.00	\$243,675.00	\$15,850.00	6.96%
CITY CLERK	\$151,279.00	\$161,804.00	\$10,525.00	6.96%
CITY MANAGER	\$267,694.00	\$286,318.00	\$18,624.00	6.96%
COMM.RECREATION ASST. DIRECTOR	\$129,553.00	\$157,291.00	\$27,738.00	21,41%
COMMUNITY RECREATION DIRECTOR	\$162,342.00	\$177,325.00	\$14,983.00	9,23%
DEPUTY CITY ATTORNEY	\$167,095.00	\$191,067.00	\$23,972.00	14.35%
DEPUTY CITY CLERK	\$108,077.00	\$141,554.00	\$33,477.00	30.98%
DEPUTY DEVELOPMENT SRVCS DIR./ZONING OFFIC	\$144,888.00	\$148,968.00	\$4,080.00	2.82%
DEPUTY FIRE CHIEF	\$179,149.00	\$200,602.00	\$21,453.00	11.97%
DEV. SRV DIR/BLDG DIRECTOR/BLDG OFFICIAL	\$174,344.00	\$183,199.00	\$8,855.00	5.08%
DIRECTOR OF COMMUNICATIONS & PUBLIC AFFAIRS	\$128,634.00	\$136,648.00	\$8,014.00	6.23%
ECONOMIC DEVELOPMENT ASST. DIR	\$118,188.00	\$132,301.00	\$14,113.00	11.94%
ECONOMIC DEVELOPMENT DIRECTOR	\$137,928.00	\$143,564.00	\$5,636.00	4.09%
FACILITIES MAINTENANCE DIVISION CHIEF	\$108,588.00	\$124,417.00	\$15,829.00	14.58%
FINANCE ASST. DIR FOR MGMT & BUDGET/COMPLIANCE	\$164,086.00	\$174,870.00	\$10,784.00	6.57%
FINANCE ASST. DIR FOR REPRTNG & OPS	\$142,128.00	\$151,460.00	\$9,332.00	6.57%
FINANCE ASST. DIR. FOR PROCUREMENT	\$137,989.00	\$147,153.00	\$9,164.00	6.64%
FINANCE DIRECTOR	\$181,157.00	\$193,056.00	\$11,899.00	6.57%
FIRE CHIEF	\$177,776.00	\$200,753.00	\$22,977.00	12.92%
FIRE DIVISION CHIEF	\$151,556.00	\$175,365.00	\$23,809.00	15.71%
FIRE DIVISION CHIEF	\$151,556.00	\$175,365.00	\$23,809.00	15.71%
FIRE DIVISION CHIEF	\$151,556.00	\$175,365.00	\$23,809.00	15.71%
HIST, RES. & CULTURAL ARTS DIR	\$108,348.00	\$119,895.00	\$11,547.00	10.66%
HUMAN RESOURCES ASST. DIRECTOR	\$140,313.00	\$119,582.00	-\$20,731.00	-14.77%
HUMAN RESOURCES DIRECTOR	\$175,299.00	\$196,078.00	\$20,779.00	11.85%
INFORMATION TECHNOLOGY ASST. DIRECTOR	\$134,684.00	\$143,628.00	\$8,944.00	6.64%
INFORMATION TECHNOLOGY DIRECTOR	\$182,746.00	\$197,937.00	\$15,191.00	8.31%
INTERNAL AFFAIRS COMMANDER	\$123,125.00	\$137,375.00	\$14,250.00	11.57%
LABOR RELATIONS & RISK MNGMT DIR/CPI OFFICER	\$164,412.00	\$171,055.00	\$6,643.00	4.04%
PARKING ASST. DIR/TROLLEY MNGR.	\$64,663.00	\$70,592.00	\$5,929.00	9.17%
PARKING DIRECTOR	\$165,958.00	\$172,662.00	\$6,704.00	4.04%
PASSPORT DIRECTOR	\$103,220.00	\$133,947.00	\$30,727.00	29.77%
POLICE CHIEF	\$210,497.00	\$229,857.00	\$19,360.00	9.20%
POLICE MAJOR, UPD	\$149,524.00	\$165,484.00	\$15,960.00	10.67%
POLICE MAJOR, CID	\$173,961.00	\$190,803.00	\$16,842.00	9.68%
POLICE MAJOR, TSD	\$153,398.00	\$162,277.00	\$8,879.00	5.79%
POLICE MAJOR, PSD	\$157,579.00	\$173,495.00	\$15,916.00	10.10%
POLICE MAJOR, SED	\$134,277.00	\$150,101.00	\$15,824.00	11.78%
PUB WRKS ASST. DIR. FOR SOLID WASTE	\$137,989.00	\$117,341.00	-\$20,648.00	-14.96%
PUBLIC WORKS DIRECTOR	\$170,491.00	\$183,199.00	\$12,708.00	7.45%
PW ASSISTANT DIR. FOR FLEET MANAGEMENT	\$142,128.00	\$147,870.00	\$5,742.00	4.04%
PW ASST DIR/CAPITAL IMPROVMNTS	\$134,713.00	\$143,564.00	\$8,851.00	6.57%
PW ASST. DIR/GREENSPACE MANAGEMENT	\$126,663.00	\$123,380.00	-\$3,283.00	-2.59%
PW DEPUTY DIRECTOR/CITY ENGINEER	\$155,578.00	\$155,847.00	\$269.00	0.17%
UTILITIES & R.O.W. DIVISION CHIEF	\$131,431.00	\$140,462.00	\$9,031.00	6.87%
TOTAL	\$7,906,156.00	\$8,686,751.00	\$637,120.00	8.06%

Executive Benefit Eligible Position Salary Comparison



SALARY ONLY	CURRENT	PROPOSED	INCREASE	% INCREASE
COMMISSIONERS	36,488	65,000	28,512	78.14
VICE MAYOR	39,285	67,000	27,715	70.55
MAYOR	44,905	69,000	24,095	53.66
EXPENSE ALLOWANCE	CURRENT	PROPOSED	INCREASE	% INCREASE
COMMISSIONERS	4,800	9,600	4,800	100.00
VICE MAYOR	4,800	9,600	4,800	100.00
MAYOR	6,000	9,600	3,600	60.00
CAR ALLOWANCE	CURRENT	PROPOSED	INCREASE	% INCREASE
COMMISSIONERS	0	8,446	8,446	
			0.446	
VICE MAYOR	0	8,446	8,446	
	0	8,446 8,446	8,446 8,446	
	0 0 ENSE ALLOWA	8,446	8,446	NCREASES
MAYOR	0 0 ENSE ALLOWA CURRENT	8,446	8,446	
MAYOR  TOTAL SALARY, EXP		8,446 NCE & CAR A	8,446	% INCREASE
VICE MAYOR MAYOR  TOTAL SALARY, EXP  COMMISSIONERS VICE MAYOR	CURRENT	8,446 NCE & CAR A PROPOSED	8,446 LLOWANCE	% INCREASE 101.14

	CURREI	NT [	PROPOSED
		Current Salary	
alary	<b>Current Salary</b>	+ CPI 2.63%	FY24 Salary
ayor	44,905	46,087	69,000
ce Mayor	39,285	40,319	67,000
mmission	36,488	37,448	65,000
mmission	36,488	37,448	65,000
ommission	36,488	37,448	65,000
al Salaries	193,654	198,750	331,000

Local Expense Allowance	Current Annual Local Exp Allowance (\$500/\$400 per Mnth)	Current Annual Local Exp Allowance (\$500/\$400 per Mnth)	Current Annual Local Exp Allowance (\$800 per Mnth)	
Mayor	6,000	6,000	9,600	
Vice Mayor	4,800	4,800	9,600	
Commission	4,800	4,800	9,600	
Commission	4,800	4,800	9,600	
Commission	4,800	4,800	9,600	
Total Local Expense Allowance	25,200	25.200	48,000	

				FY	24 Annual Car
	Curr	ent Annual	<b>Current Annual</b>		Allowance
Car Allowance	<u>Car</u>	<u> Allowance</u>	<b>Car Allowance</b>	<u>(\$70</u>	3.84 per Mnth)
Mayor		-	-		8,446
Vice Mayor		-	•		8,446
Commission		-	•		8,446
Commission		-	•		8,446
Commission		-	•		8,446
Total Car Allowance		•	•		42,230
TOTAL	\$	218,854	\$ 223,950	\$	421,230

	OP	TION 2		
SALARY ONLY	CURRENT	PROPOSED	INCREASE	% INCREASE
COMMISSIONERS	36,488	52,000	15,512	78.14
VICE MAYOR	39,285	54,000	14,715	37.46
MAYOR	44,905	56,000	11,095	24.71
EXPENSE ALLOWANCE	CURRENT	PROPOSED	INCREASE	% INCREASE
COMMISSIONERS	4,800	7,200	2,400	50.00
VICE MAYOR	4,800	7,200	2,400	50.00
MAYOR	6,000	7,200	1,200	20.00
CAR ALLOWANCE	CURRENT	PROPOSED	INCREASE	% INCREASE
COMMISSIONERS	0	6,497	6,497	
VICE MAYOR	0	6,497	6,497	
MAYOR	0	6,497	6,497	
TOTAL SALARY, EXP	NSE ALLOW	ANCE & CAR	LLOWANCE	INCREASES
	CURRENT	PROPOSED	INCREASE	% INCREASE
COMMISSIONERS	41,288	65,697	24,409	59.12
VICE MAYOR	44,085	67,697	23,612	53.56
MAYOR	50.905	69.697	18.792	36.92

	CURI	RENT	PROPOSED
Salami	Command Calamy	Current Salary + CPI 2.63%	FY24 Salary
Salary	Current Salary		56,000
Mayor	44,905	46,087	54,000
Vice Mayor	39,285	40,319 37,448	52,000
Commission	36,488	37,448 37,448	52,000
Commission	36,488	•	·
Commission Total Salaries	36,488 193,654	37,448 198,750	52,000 266,000
	Current Annual Local Exp Allowance	Current Annual Local Exp Allowance	Current Annual Local Exp Allowance
Local Expense Allowance	(\$500/\$400 per Mnth)	(\$500/\$400 per Mnth)	(\$600 per Mnth)
Mayor	6,000	6,000	7,200 7,200
Vice Mayor	4,800	4,800	7,200
Commission	4,800	4,800 4,800	7,200
Commission Commission	4,800 4,800	4,800	7,200
Total Local Expense Allowance	25,200	25,200	36,000
	Current Annual	Current Annual	FY24 Annual Car Allowance
Car Allowance	Car Allowance	Car Allowance	(\$541.42 per Mnth)
Mayor	-	-	6,497
Vice Mayor	-	•	6,497
Commission	-	-	6,497
Commission	-	-	6,497
Commission	-	-	6,497
Total Car Allowance		-	32,485

218,854 \$

223,950

\$

TOTAL

334,485

OPTION 1						
SALARY ONLY	CURRENT	PROPOSED	INCREASE	% INCREASE		
COMMISSIONERS	36,488	52,000	28,512	78.14		
VICE MAYOR	39,285	54,000	14,715	37.46		
MAYOR	44,905	56,000	11,095	24.71		
EXPENSE ALLOWANCE	CURRENT	PROPOSED	INCREASE	% INCREASE		
COMMISSIONERS	4,800	4,800	0	0.00		
VICE MAYOR	4,800	4,800	0	0.00		
MAYOR	6,000	6,000	0	0.00		
CAR ALLOWANCE	CURRENT	PROPOSED	INCREASE	% INCREASE		
COMMISSIONERS	0	0	0			
VICE MAYOR	0	0	0			
MAYOR	0	0	0			
TOTAL SALARY, EXP	ENSE ALLOW	ANCE & CAR A	LLOWANCE	INCREASES		
	CURRENT	PROPOSED	INCREASE	% INCREASE		
COMMISSIONERS	41,288	56,800	15,512	37.57		
VICE MAYOR	44,085	58,800	14,715	33.38		
MAYOR	50,905	62,000	11,095	21.80		

	CUR	RENT	PROPOSED
		Current Salary	
Salary	<b>Current Salary</b>	+ CPI 2.63%	FY24 Salary
Mayor	44,905	46,087	56,000
Vice Mayor	39,285	40,319	54,000
Commission	36,488	37,448	52,000
Commission	36,488	37,448	52,000
Commission	36,488	37,448	52,000
Total Salaries	193,654	198,750	266,000
	Current Annual Local Exp Allowance	Current Annual Local Exp Allowance	Current Annual Local Exp Allowance
Local Expense Allowance	(\$500/\$400 per Mnth)	(\$500/\$400 per Mnth)	(\$500/\$400 per Mnth)
Mayor	6,000	6,000	6,000
Vice Mayor	4,800	4,800	4,800
Commission	4,800	4,800	4,800
Commission	4,800	4,800	4,800
Commission Total Local Expense Allowance	4,800 25,200	4,800 <b>25,200</b>	4,800 <b>25,200</b>
			FY24 Annual Car
	<b>Current Annual</b>	<b>Current Annual</b>	Allowance
Car Allowance	Car Allowance	Car Allowance	(\$0 per Mnth)
Mayor	-	•	-
Vice Mayor	-		
Commission	· <del>*</del> :	•	•
Commission	-		
Commission	-	•	•
Total Car Allowance		-	-

218,854 \$

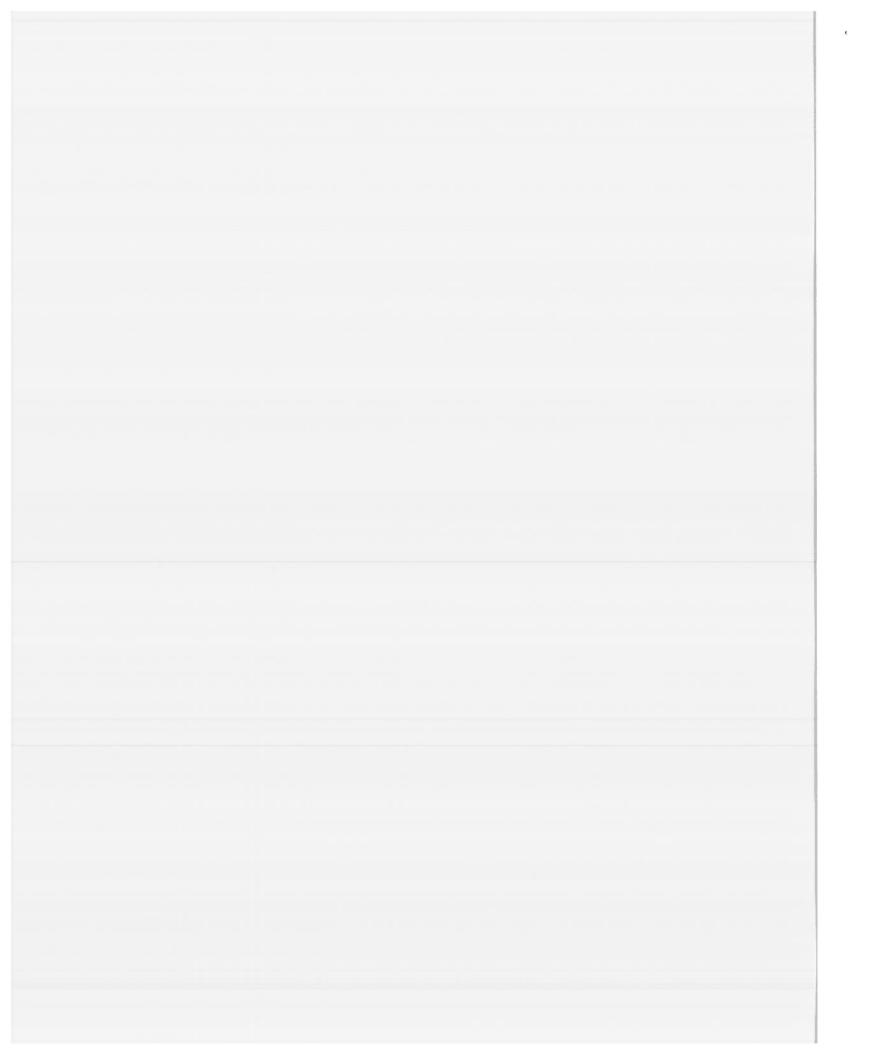
TOTAL

223,950 \$

291,200

OPTION 3 - CURRENT PROPOSED IN BUDGET					
SALARY ONLY	CURRENT	PROPOSED	INCREASE	% INCREASE	
COMMISSIONERS	36,488	65,000	28,512	78.14	
VICE MAYOR	39,285	67,000	27,715	70.55	
MAYOR	44,905	69,000	24,095	53.66	
EXPENSE ALLOWANCE	CURRENT	PROPOSED	INCREASE	% INCREASE	
COMMISSIONERS	4,800	9,600	4,800	100.00	
VICE MAYOR	4,800	9,600	4,800	100.00	
MAYOR	6,000	9,600	3,600	60.00	
CAR ALLOWANCE	CURRENT	PROPOSED	INCREASE	% INCREASE	
COMMISSIONERS	0	8,446	8,446		
VICE MAYOR	0	8,446	8,446		
MAYOR	0	8,446	8,446		
TOTAL SALARY, EXPI	NSE ALLOWA	NCE & CAR A	LLOWANCE	INCREASES	
	CURRENT	PROPOSED	INCREASE	% INCREASE	
COMMISSIONERS	41,288	83,046	41,758	101.14	
VICE MAYOR	44,085	85,046	40,961	92.91	
MAYOR	50,905	87,046	36,141	71.00	






	CURRE	CURRENT	
		Current Salary	
Salary	<b>Current Salary</b>	+ CPI 2.63%	FY24 Salary
Mayor	44,905	46,087	69,000
Vice Mayor	39,285	40,319	67,000
Commission	36,488	37,448	65,000
Commission	36,488	37,448	65,000
Commission	36,488	37,448	65,000
<b>Total Salaries</b>	193,654	198,750	331,000

Local Expense Allowance	Current Annual Local Exp Allowance (\$500/\$400 per Mnth)	Current Annual Local Exp Allowance (\$500/\$400 per Mnth)	Current Annual Local Exp Allowance (\$800 per Mnth)
Mayor	6,000	6,000	9,600
Vice Mayor	4,800	4,800	9,600
Commission	4,800	4,800	9,600
Commission	4,800	4,800	9,600
Commission	4,800	4,800	9,600
Total Local Expense Allowance	25,200	25,200	48,000

Car Allowance		ent Annual Allowance	Current Annual Car Allowance		FY24 Annual Car Allowance \$703.84 per Mnth)
Mayor		-	•		8,446
Vice Mayor		-	-		8,446
Commission		-	-		8,446
Commission		-	•		8,446
Commission		-			8,446
Total Car Allowance	·	•	•		42,230
TOTAL	\$	218,854	\$ 223,95	0 \$	421,230

OPTION 2									
SALARY ONLY CURRENT PROPOSED INCREASE % INCREASE									
COMMISSIONERS	36,488	52,000	15,512	78.14					
VICE MAYOR	39,285	54,000	14,715	37.46					
MAYOR	44,905	56,000	11,095	24.71					
EXPENSE ALLOWANCE	CURRENT	PROPOSED	INCREASE	% INCREASE					
COMMISSIONERS	4,800	7,200	2,400	50.00					
VICE MAYOR	4,800	7,200	2,400	50.00					
MAYOR	6,000	7,200	1,200	20.00					
CAR ALLOWANCE	CURRENT	PROPOSED	INCREASE	% INCREASE					
COMMISSIONERS	0	6,497	6,497						
VICE MAYOR	0	6,497	6,497						
MAYOR	0	6,497	6,497						
TOTAL SALARY, EXP	ENSE ALLOW	ANCE & CAR A	LLOWANCE	INCREASES					
	CURRENT	PROPOSED	INCREASE	% INCREASE					
COMMISSIONERS	41,288	65,697	24,409	59.12					
VICE MAYOR	44,085	67,697	23,612	53.56					
MAYOR	50,905	69,697	18,792	36.92					




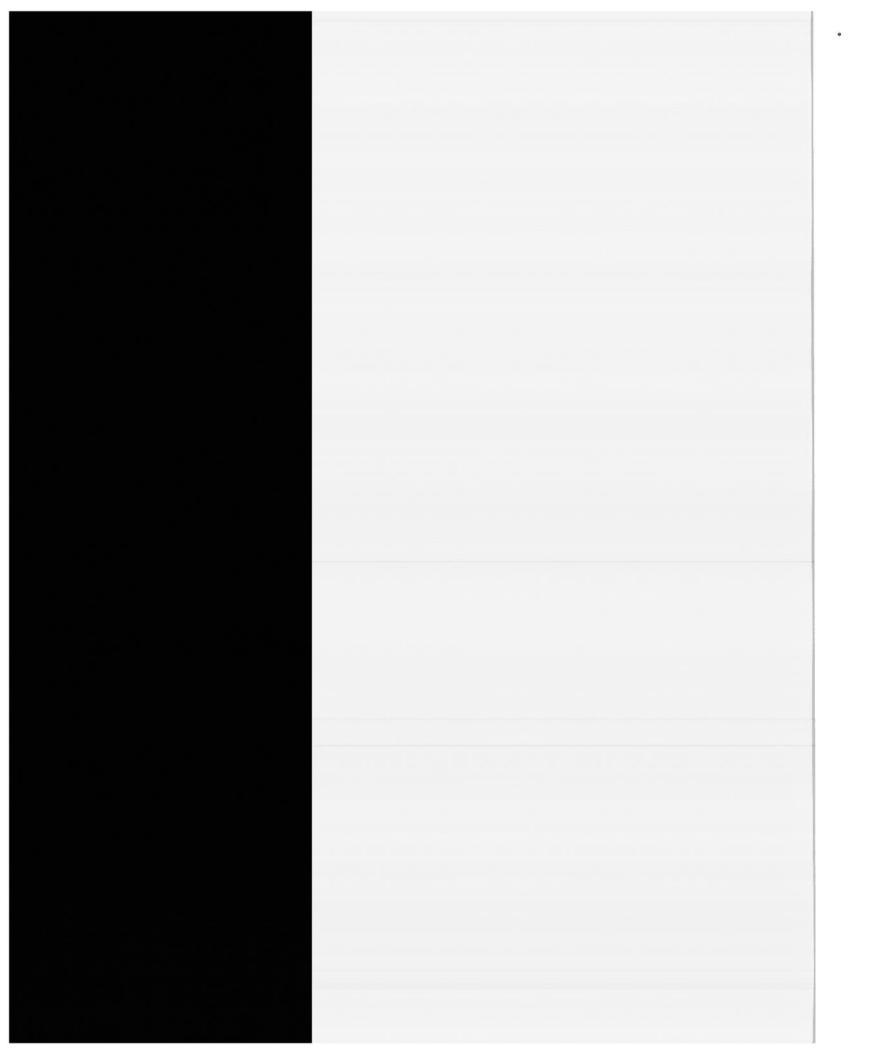
	CURRE	CURRENT		
		Current Salary		
Salary	<b>Current Salary</b>	<u>+ CPI 2.63%</u>	FY24 Salary	
Mayor	44,905	46,087	56,000	
Vice Mayor	39,285	40,319	54,000	
Commission	36,488	37,448	52,000	
Commission	36,488	37,448	52,000	
Commission	36,488	37,448	52,000	
Total Salaries	193,654	198,750	266,000	

Local Expense Allowance	Current Annual Local Exp Allowance (\$500/\$400 per Mnth)	Current Annual Local Exp Allowance (\$500/\$400 per Mnth)	Current Annual Local Exp Allowance (\$600 per Mnth)
Mayor	6,000	6,000	7,200
Vice Mayor	4,800	4,800	7,200
Commission	4,800	4,800	7,200
Commission	4,800	4,800	7,200
Commission	4,800	4,800	7,200
Total Local Expense Allowance	25,200	25,200	36,000

Car Allowance		rent Annual Allowance	Current Annual Car Allowance	•	Annual Car Ilowance 42 per Mnth)
Mayor		-	-		6,497
Vice Mayor		-	-		6,497
Commission		-	-		6,497
Commission		•	•		6,497
Commission		-	•		6,497
Total Car Allowance	-	•	•		32,485
TOTAL	\$	218,854	\$ 223,950	\$	334,485

OPTION 1										
SALARY ONLY	GALARY ONLY CURRENT PROPOSED INCREASE % INCREASE									
COMMISSIONERS	36,488	52,000	28,512	78.14						
VICE MAYOR	39,285	54,000	14,715	37.46						
MAYOR	44,905	56,000	11,095	24.71						
EXPENSE ALLOWANCE	CURRENT	PROPOSED	INCREASE	% INCREASE						
COMMISSIONERS	4,800	4,800	0	0.00						
VICE MAYOR	4,800	4,800	0	0.00						
MAYOR	6,000	6,000	0	0.00						
CAR ALLOWANCE	CURRENT	PROPOSED	INCREASE	% INCREASE						
COMMISSIONERS	0	0	0							
VICE MAYOR	0	O	0							
MAYOR	0	0	0							
TOTAL SALARY, EXPE	NSE ALLOW	ANCE & CAR A	LLOWANCE	INCREASES						
	CURRENT	PROPOSED	INCREASE	% INCREASE						
COMMISSIONERS	41,288	56,800	15,512	37.57						
VICE MAYOR	44,085	58,800	14,715	33.38						
MAYOR	50,905	62,000	11,095	21.80						





	CURRE	CURRENT Current Salary		
Salary	<b>Current Salary</b>	+ CPI 2.63%	FY24 Salary	
Mayor	44,905	46,087	56,000	
Vice Mayor	39,285	40,319	54,000	
Commission	36,488	37,448	52,000	
Commission	36,488	37,448	52,000	
Commission	36,488	37,448	52,000	
<b>Total Salaries</b>	193,654	198,750	266,000	

	Current Annual Local Exp Allowance	Current Annual Local Exp Allowance	Current Annual Local Exp Allowance
Local Expense Allowance	(\$500/\$400 per Mnth)	(\$500/\$400 per Mnth)	(\$500/\$400 per Mnth)
Mayor	6,000	6,000	6,000
Vice Mayor	4,800	4,800	4,800
Commission	4,800	4,800	4,800
Commission	4,800	4,800	4,800
Commission	4,800	4,800	4,800
<b>Total Local Expense Allowance</b>	25,200	25,200	25,200

FY24 Annual Car

	Curi	rent Annual	<b>Current Annual</b>		llowance
Car Allowance	Car	<u>Allowance</u>	Car Allowance	1\$	per Mnth)
Mayor		-	•		-
Vice Mayor		•	•		-
Commission			<b>.</b> ●//		
Commission		-			-
Commission		-	•		
<b>Total Car Allowance</b>		•	•		-
TOTAL	\$	218,854	223,950	\$	291,200